

One Call Rents It All! 815-941-1900





ONE CALL RENTS IT ALL!

ABOUT US

- Founded in 1989 by Owner & President Rolf Helland
- 2 Locations: Morris, IL and Triadelphia, WV
- Company Owned Transportation Fleet



AUTHORIZED DEALER



















































ITE GUIDE CONTENTS

	SKID STEER LOADERS & ATTACHMENTS	4-5
	BACKHOES & ATTACHMENTS	6
	WHEEL LOADERS & ATTACHMENTS	7
O IL C	CRAWLER LOADERS & ATTACHMENTS	8
	MOTOR GRADERS	9
	TRENCHERS, FORWARDERS	9
	DOZERS & ATTACHMENTS: PIPELAYERS/SIDEBOOMS & GPS	10-11
0 00	ARTICULATED TRUCKS: OFF ROAD, DUMP, FLATBED & WATER TRUCKS	12
No.	COMPACTORS: SMOOTH, PADFOOT & ASPHALT	13
	EXCAVATORS: MINI, WHEELED, FULL SIZE & LONG REACH	14-15
	• EXCAVATORS & ATTACHMENTS: GRAPPLES, SHEARS, HAMMERS & MORE	15-19
	TRACK TRUCKS: DUMP, FLATBED & CUSTOMIZED	20-21
1.0	TRACTORS: AGRICULTURAL	22
-600	SCRAPERS, DISC HARROWS & ROLLERS	23
	AGRICULTURE: SEEDERS, ROCK PICKERS, RIPPERS, STRAW BLOWERS & MORE	24
	MOWING EQUIPMENT, TRACK TRAILERS	25
700	WASHERS, WATER PUMPS, HOSES & VACUUMS	25
elle 1	TRUCKS: ON ROAD, DUMP, FLATBED, SEMI & WATER TRUCKS	26-27
The state of the s	TRAILERS: TAG, FLATBED, GOOSENECK, STEP DECK, LOWBOY & PIPE	28-29
1000	FORKLIFTS & ATTACHMENTS: REACH, TELEHANDLER & PNEUMATIC	30
	LIFTS: PLATFORM & MANLIFTS	31
6	UTILITY VEHICLES	32
8	HEATERS	32
	LIGHT PLANTS, WELDERS	33
Die	• SWEEPERS	33
	AIR COMPRESSORS, WALK BEHIND COMPACTORS	34
F	GENERATORS	35
O HART	RENTAL GUIDELINES	35
		A
1		

SKID STEERS: TRACK & WHEELED



GEHL

GEHL VT320 w/Bucket







TRAC	K SKID	STEERS				
MAKE	MODEL	НР	LIFT CAPACITY	DAY	WEEK	4WEEK
N.H.	C227	74	2,700 lbs.	\$300	\$900	\$2,700
N.H.	C237	74	3,700 lbs.	\$375	\$1,100	\$3,300
N.H.	C238	90	3,800 lbs.	\$425	\$1,250	\$3,750
N.H.	C238	90 Hi Flow	3,800 lbs.	\$475	\$1,425	\$4,275
N.H.	C245	90 Hi Flow	4,500 lbs.	\$475	\$1,425	\$4,275
N.H.	C327	74	2,700 lbs.	\$300	\$900	\$2,700
N.H.	C337	74	3,700 lbs.	\$375	\$1,100	\$3,300
N.H.	C345	90 Hi Flow	4,500 lbs.	\$475	\$1,425	\$4,275
GEHL	RT215	72	2,150 lbs.	\$300	\$900	\$2,700
GEHL	V320	114 Hi Flow	4,570 lbs.	\$475	\$1,425	\$4,275



WHEELED SKID STEERS									
MAKE	MODEL	HP	LIFT CAPACITY	DAY	WEEK	4 WEEK			
N.H.	L321	74	2,100 lbs.	\$225	\$675	\$1,925			
N.H.	L328	74	2,800 lbs.	\$250	\$750	\$2,250			
N.H.	L234	90	3,400 lbs.	\$285	\$850	\$2,500			
N.H.	L234	90 Hi Flow	3,400 lbs.	\$350	\$1,000	\$3,000			
GEHL	R220	72	2,200 lbs.	\$225	\$675	\$1,925			
GEHL	V420	120	4,200 lbs.	\$475	\$1,475	\$4,275			





SKID STEER ATTACHMENTS			
DESCRIPTION	DAY	WEEK	4 WEEK
Hydraulic Auger w/1 bit	\$125	\$300	\$900
Extra Bit	\$50	\$150	\$450
Auger Extensions	\$15	\$45	\$135
Rammer 555 Hydraulic Hammer	\$195	\$585	\$1,750
Rammer 777 Hydraulic Hammer	\$250	\$750	\$2,250
Pallet Forks 48"	\$35	\$100	\$300
AMI Mat Grapple Forks 72"	\$125	\$350	\$1050
Bradco 640 Trencher	\$150	\$450	\$1,350
Bradco Scrap Grapple Bucket 83"	\$125	\$350	\$1,050
Rock Bucket 84"	\$100	\$300	\$900
FFC Power Box Rake 90"	\$150	\$450	\$1,350
FFC Auto Rake 76"	\$200	\$585	\$1,750
FFC Roto-Tiller 68"	\$200	\$585	\$1,750

*	Bristle	wear	charged	at \$125	per inch.
---	---------	------	---------	----------	-----------

DESCRIPTION	DAY	WEEK	4 WEEK
Domor SSHA DuraGrader 72"	\$200	\$585	\$1,750
Sweepster Pick Up Broom 72" *	\$150	\$450	\$1,350
Sweepster Angle Push Broom 84" *	\$150	\$450	\$1,350
Bradco Brush Cutter 72" *	\$200	\$585	\$1,750
Hard Rubber Tires**	\$75	\$225	\$675
LaBounty MSD7R Shear***	n/a	\$1,250	\$3,750
Burchland Silt Fencer 72"	\$175	\$525	\$1,575
Vibratory Trench Roller 18"	\$175	\$575	\$1,575
Fecon BH74SS High Flow Mulcher****	\$400	\$1,200	\$3,600
FFC Cold Planer 30" High Flow	\$400	\$1,200	\$3,600
ProTech 8' Snow Push Box	n/a	n/a	\$695
Burchland EZR Material Roller	\$150	\$450	\$1,350
Bradco Dozer Blade 90"	\$200	\$585	\$1,750

^{*** 10%} blade wear surcharge or actual blade wear cost will be added to rate, whichever is greater.

^{*} Customer responsible for damaged blades.
** Installation and damage charges additional.

^{****} Customer responsible for broken/missing teeth.

BACKHOE LOADERS





Caterpillar 420F IT w/Cribbing Bucket

BACKHOE LOADERS									
MAKE	MODEL	HP	CAPACITY	DAY	WEEK	4 WEEK			
Caterpillar	420F	102	1.4 yd. Loader, 17' 9" Dig Depth	\$275	\$850	\$2,500			
Caterpillar	420F IT	100	1.3 yd. Loader, 17' 9" Dig Depth	\$325	\$1,000	\$2,950			





* Bristle wear charged at \$125 per inch.

Caterpillar Angle Broom*

- ** Customer is responsible for all jumper line damage & repair.
- ** Customer is responsible for isolator replacement.
- *** Customer is responsible for greasing hammer at recommended intervals.

BA25 98"

\$150

\$450

- *** Customer is responsible for all hydraulic hose damage and repair.
- *** Customer is responsible for all tool repair and damage.







Bucket

\$1,350

WHEEL LOADERS

HITACHI





Hitachi ZW180







New Holland W80C TC

WHEEL LOADERS								
MAKE	MODEL	HP	CAPACITY	DAY	WEEK	4 WEEK		
N.H.	W80C TC	82	1.44 yds.	\$350	\$1,050	\$3,150		
GEHL	ALT750	74	1.5 yds.	\$475	\$1,250	\$3,750		
Hitachi	ZW150	141	2.8 yds.	\$465	\$ 1,395	\$4,150		
Hitachi	ZW180	173	3.4 yds.	\$550	\$ 1,650	\$4,950		
Hitachi	ZW220	200	4.2 yds.	\$675	\$ 2,000	\$6,000		
Hitachi	ZW250	249	4.5 yds.	\$800	\$ 2,400	\$7,200		
Hitachi	ZW310	285	5.0 yds.	\$1,000	\$ 3,000	\$9,000		
Hitachi	ZW330	311	6.8 yds.	\$1,175	\$ 3,500	\$10,000		
Caterpillar	972M	298	6.25 yds.	\$1,225	\$ 3,675	\$11,000		
Hitachi	ZW370	389	8.1 yds.	\$1,350	\$ 4,000	\$12,000		

• Hydraulic quick coupler machines available.







Grapple Forks



Snow Push Box

WHEEL LOADER ATTACHMENTS							
DESCRIPTION	DAY	WEEK	4 WEEK				
Forks: ZW150/ZW180	\$95	\$250	\$750				
Forks: ZW220/ZW250	\$125	\$350	\$1,000				
Forks: ZW310/ZW370	\$150	\$450	\$1,250				
Pipe Clamp Forks: ZW150/ZW180	\$350	\$1,000	\$2,500				
Pipe Clamp Forks: ZW310/ZW370	\$400	\$1,200	\$3,500				
Grapple Forks: ZW150/ZW180	\$225	\$675	\$2,000				
Grapple Forks: ZW310/ZW370	\$400	\$1,200	\$3,500				
Angle Broom: ZW150/ZW180*	\$250	\$750	\$2,000				
Jib Boom: ZW150/ZW180	\$50	\$150	\$450				
Jib Boom: ZW220/ZW250	\$75	\$225	\$675				
Jib Boom: ZW310/ZW370	\$125	\$350	\$1,000				
14' Snow Push Box	n/a	n/a	\$1,150				

^{*} Bristle wear charged at \$125 per inch.



CRAWLER LOADERS



CRAWLER LOADERS									
MAKE	MODEL	HP	CAPACITY	DAY	WEEK	4 WEEK			
Caterpillar	953K	148	2.42 yds.	\$775	\$2,300	\$6,900*			
Caterpillar	963K**	194	3.2 yds.	\$1,100	\$3,175	\$9,500*			
Caterpillar	973D	263	4.2 yds.	\$1,250	\$3,750	\$11,250*			

* Listed 4 week rates allow for a maximum of 125 hours. Monthly rentals will be charged 1/125th the monthly rate for every hour of overage.

** Quick coupler unit available w/forks.

CRAWLER LOADER ATTACHMENTS									
TYPE	MAKE	MODEL	DAY	WEEK	4 WEEK				
Pin On Forks*	Caterpillar	953K	\$150	\$425	\$1,250				
Quick Attach Forks	Caterpillar	963K	\$125	\$350	\$1,000				
Rear Ripper	Caterpillar	963K	\$175	\$525	\$1,575				

* Installation charges may apply.

Caterpillar 963K w/Ripper



Caterpillar 963K w/Forks



MOTOR GRADERS







Caterpillar 140M2 VHP w/Scarifier

MOTOR GRADERS MAKE MODEL WEIGHT DAY WEEK 4 WEEK Caterpillar 140M2 VHP 243 43,686 lbs. \$950 \$2,850 \$8,500 w/Scarifier 670G w/Ripper 235 42,395 lbs. \$950 \$2,850 \$8,500 John Deere or Scarifier

TRENCHERS







TRENCHERS									
MAKE	MODEL	HP	SPECS	DAY	WEEK	4 WEEK			
Toro	TRX26	26	Walk Behind, 4' Depth	\$150	\$450	\$1,350			
Toro	RT600	65	6' Depth	\$500	\$1,500	\$4,500			
Toro	RT1200	121	7' Depth	\$725	\$2,175	\$6,500			



FORWARDERS



ACCESS MAT EQUIPMENT				
MAKE	MODEL	4 WEEK		
Timber Pro	830D Forwarder	\$19,500		

• Tire chains available at \$1,000/4 week.

DOZERS: STANDARD & WINCHES





DOZERS						
MAKE	MODEL	HP	WEIGHT	DAY	WEEK	4 WEEK
Caterpillar	D3K LGP	81	17,800 lbs.	\$375	\$1,125	\$3,375
Caterpillar	D4K LGP	92	18,700 lbs.	\$425	\$1,250	\$3,750
Caterpillar	D5K LGP	100	21,300 lbs.	\$500	\$1,500	\$4,500
Caterpillar	D6K LGP	125	29,700 lbs.	\$650	\$1,925	\$5,750
Caterpillar	D6N LGP	145	40,000 lbs.	\$825	\$2,475	\$7,400
Caterpillar	D6T XW	228	46,000 lbs.	\$1,000	\$3,000	\$9,000
Caterpillar	D6T XW PAT	228	46,000 lbs.	\$1,000	\$3,000	\$9,000
Caterpillar	D6T LGP	228	48,300 lbs.	\$1,100	\$3,175	\$9,500
Caterpillar	D6T LGP PAT	228	48,300 lbs.	\$1,100	\$3,175	\$9,500
Caterpillar	D7E LGP	270	63,200 lbs.	\$2,075	\$5,175	\$15,500
Caterpillar	D8T	347	85,000 lbs.	n/a	\$5,175	\$15,500
Caterpillar	D10R	570	146,000 lbs.	n/a	n/a	\$27,500



• Accugrade and Top Con ready machines available.







WINCH D	WINCH DOZERS					
MAKE	MODEL	HP	SPECS	DAY	WEEK	4 WEEK
Caterpillar	D5K/LGP	100	Winch Unit	\$925	\$2,300	\$6,900
Caterpillar	D6K/LGP	125	Winch Unit	\$1,100	\$2,750	\$8,250
Caterpillar	D6N/LGP	145	Winch Unit	\$1,325	\$3,300	\$9,900
Caterpillar	D6T XW*	228	Winch Unit	\$1,600	\$4,000	\$12,000
Caterpillar	D6T LGP*	228	Winch Unit	\$1,675	\$4,175	\$12,500
Caterpillar	D7E LGP	270	Winch Unit	\$2,075	\$5,175	\$15,500
Caterpillar	D8T*	347	Winch Unit	\$2,350	\$5,850	\$17,500

• Units subject to \$195 cable inspection upon return. * Angle blades available.



DOZERS: RIPPERS & GPS



RIPPER ATTACHMENTS					
FITS TO	DAY	WEEK	4 WEEK		
Caterpillar D5K	\$175	\$525	\$1,575		
Caterpillar D6N/D6T	\$175	\$525	\$1,575		
Caterpillar D8T	\$225	\$675	\$2,000		





Caterpillar D6T LGP w/GPS

PIPELAYERS



w/540C Boom







• 3D modeling available at additional charge. • Set-up charge applies.



w/Cat Boom

PIPELAYE	RS / SIDEB	OOMS						
MAKE	MODEL	HP	воом	LIFT CAPACITY	WEIGHT	DAY	WEEK	4 WEEK
Caterpillar	D5K LGP	99	Midwestern Sideboom M520C	20,000 lbs.	21,300 lbs.	\$675	\$2,000	\$6,000
Caterpillar	D6K LGP	125	Midwestern Sideboom M540C	40,000 lbs.	39,000 lbs.	\$890	\$2,675	\$8,000
Caterpillar	PL61	125	Caterpillar Sideboom	40,000 lbs.	37,500 lbs.	\$890	\$2,675	\$8,000

[•] Units subject to \$195 cable inspection upon return. • Customer responsible for any and all cable damage. • On-site assembly charges may apply.

ARTICULATED TRUCKS:

OFF-ROAD DUMP & WATER







Bell B25E w/5,000 Gal. Water Tank

OFF RO	AD DUMP	TRUCKS		
MAKE	MODEL	CAPACITY	WEEK	4 WEEK
Bell	B25E	19 yds.	\$2,700	\$8,000
Bell	B30E	22.9 yds.	\$3,000	\$9,000
Bell	B40E	30 yds.	\$4,500	\$13,500
Bell	B45E	33 yds.	\$4,750	\$14,500
Bell	B50E	37 yds.	\$5,000	\$15,000

• Tailg	ates u	nits av	ailable
---------	--------	---------	---------

OFF F	ROAD WA	ATER TRUCK	KS		
MAKE	MODEL	CAPACITY	SPECS	WEEK	4 WEEK
Bell	B25E	5,000 gal.	Tandem Axle	\$3,500	\$10,500
Bell	B30E	6,000 gal.	Tandem Axle	\$4,000	\$12,000

	B50E	37 yds.	\$5,000	\$15,000	OFF ROA	D SWIVEL-TIP TRU	CKS		
notoo u	nits available				MAKE	MODEL	CAPACITY	WEEK	4 WEEK
yates u	IIIIS avallable				Bergmann	C815S Swivel-Tip	10.5 yds.	\$2,500	\$7,500
BASE			E			December COAFC			



Bell B25E





COMPACTORS: SMOOTH & PADFOOT



SIVIOUI	H DKUM	CUMPACTURS			
MAKE	MODEL	SPECS / DESCRIPTION	DAY	WEEK	4 WEEK
Volvo	SD45D	54" Drum, Canopy	\$325	\$925	\$2,775
Bomag	BW177	66" Drum, Canopy or Cab w/AC	\$400	\$1,175	\$3,500
Volvo	SD115D	84" Drum, Cab w/AC	\$500	\$1,500	\$4,500
Bomag	BW211 BW213	84" Drum, Cab w/AC	\$500	\$1,500	\$4,500







PADFOOT COMPACTORS						
MAKE	MODEL	SPECS / DESCRIPTION	DAY	WEEK	4 WEEK	
Volvo	SD45F*	54" Padfoot Single Drum, Canopy	\$350	\$975	\$2,925	
Volvo	SD70*	66" Padfoot Single Drum, Canopy/Cab with A/C	\$450	\$1,350	\$4,050	
Bomag	BW177*	66" Padfoot Single Drum, Cab with A/C	\$450	\$1,350	\$4,050	
Volvo	SD115*	84" Padfoot Single Drum, Cab with A/C	\$550	\$1,650	\$4,850	
Caterpillar	815F2	39" Padfoot Four Drum, Cab with A/C	\$1,350	\$4,000	\$12,000	

^{*} Hydraulic pushblade units available.





EXCAVATORS: MINI, WHEELED & LONG REACH





Kobelco SK35SR



ELCO MINI EXCAVATORS
ELCO MINI EXCAVATORS

MAKE	MODEL	HP	DIG DEPTH	WEIGHT	DAY	WEEK	4 WEEK
Kobelco	SK17SR	15	7'1" ft.	3,650 lbs.	\$200	\$600	\$1,800
Kobelco	SK35SR	28	10'1" ft.	7,960 lbs.	\$250	\$750	\$2,250
Kobelco	SK45SR	39	11'3" ft.	10,300 lbs.	\$275	\$825	\$2,475
Kobelco	SK55SRX Open ROPS	39	12'10" ft.	11,600 lbs.	\$250	\$750	\$2,250
Kobelco	SK55SRX	39	12'10" ft.	12,295 lbs.	\$300	\$900	\$2,700





	•					
WHEELE	D EXCAVA	ATOR	S			
MAKE	MODEL	HP	WEIGHT	DAY	WEEK	4 WEEK
Caterpillar	M317F*	145	35,500 lbs.	\$785	\$2,350	\$7,000
Caterpillar	M322F*	173	47,400 lbs.	\$1,075	\$3,200	\$9,500
Hitachi	ZX220W-3	159	49.888 lbs.	\$1.075	\$3.200	\$9.500

^{*} Twist-O-Wrist bucket available.
* Hydraulic hammer available.

1,800		Kobelco
2,250	A-	SK55SRX
2,475		
2,250	The state of the s	
2,700		Caterpillar 328D
	SORGO STEEL	Kobelco SK300LC Long Reach

LONG REACH EXCAVATORS									
MAKE	MODEL	HP	REACH	WEIGHT	DAY	WEEK	4 WEEK		
Kobelco	SK210LC	157	50 ft.	52,000	\$1,075	\$ 3,175	\$9,500		
Kobelco	SK260LC	178	60 ft.	62,600	\$1,175	\$3,500	\$10,500		
Kobelco	SK300LC	204	63 ft.	76,500	\$1,400	\$4,175	\$12,500		

[•] Units subject to bucket pin & bushing inspection upon return.

[•] Customer responsible for excessive bucket pin & bushing wear.

EXCAVATORS: FULL SIZE

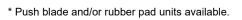








KOBELCO EXCAVATORS								
MAKE	MODEL	HP	WEIGHT	DAY	WEEK	4 WEEK		
Kobelco	SK85CS*	56	18,700 lbs.	\$425	\$1,250	\$3,750		
Kobelco	SK130SRLC*	105	32,800 lbs.	\$500	\$ 1,500	\$4,500		
Kobelco	SK130SRLC* w/Rubber Track Pads	105	32,800 lbs.	\$635	\$ 1,900	\$5,350		
Kobelco	SK140SRLC*	105	31,500 lbs.	\$500	\$1,500	\$4,500		
Kobelco	SK140SRLC* w/Push Blade	105	31,500 lbs.	\$575	\$1,675	\$5,000		
Kobelco	SK140SRLC* w/Rubber Track Pads	105	31,500 lbs.	\$635	\$1,900	\$5,350		
Kobelco	SK140SRLC* w/Push Blade & RubberTrack Pads	105	31,500 lbs.	\$650	\$1,950	\$5,850		
Kobelco	SK170LC*	134	38,800 lbs.	\$575	\$1,675	\$5,000		
Kobelco	SK170LC* w/Rubber Track Pads	134	38,800 lbs.	\$700	\$2,100	\$5,850		
Kobelco	SK210LC	166	48,500 lbs.	\$675	\$2,000	\$6,000		
Kobelco	SK210LC* w/Rubber Track Pads	166	48,500 lbs.	\$850	\$ 2,500	\$7,500		
Kobelco	SK260LC	185	59,300 lbs.	\$850	\$2,500	\$7,500		
Kobelco	SK270SRLC*	166	60,000 lbs.	\$850	\$2,500	\$7,500		
Kobelco	SK270SRLC* w/Push Blade	166	60,000 lbs.	\$925	\$2,750	\$8,250		
Kobelco	SK270SRLC* w/Rubber Track Pads	166	60,000 lbs.	\$1,000	\$3,000	\$9,000		
Kobelco	SK270SRLC* w/Push Blade & RubberTrack Pads	166	60,000 lbs.	\$1,085	\$3,250	\$9,750		
Kobelco	SK300LC	268	68,100 lbs.	\$950	\$2,850	\$8,500		
Caterpillar	328D LCR	204	84,000 lbs.	\$1,075	\$3,175	\$9,500		
Kobelco	SK350LC	286	83,300 lbs.	\$1,075	\$3,175	\$9,500		
Kobelco	SK500LC	369	114,000 lbs.	\$1,500	\$4,500	\$13,500		



EXCAVATOR BUCKETS / RIPPER ATTACHMENTS								
MODEL	ATTACHMENT	DAY	WEEK	4 WEEK				
SK17SR-SK85CS	Bucket*	\$35	\$100	\$300				
SK140LC-SK170LC	Bucket*	\$80	\$160	\$480				
SK210LC-SK260LC	Bucket*	\$100	\$200	\$600				
SK300LC-SK500LC	Bucket*	\$125	\$250	\$750				
SK140SRLC	Frost Ripper	\$80	\$160	\$480				
SK210LC-SK270SRLC	Frost Ripper	\$100	\$250	\$750				
SK300LC-SK350LC	Frost Ripper	\$135	\$300	\$900				
SK140SRLC	Compaction Wheel	\$175	\$525	\$1,575				
SK210LC-SK270SRLC	Compaction Wheel	\$175	\$525	\$1,575				

^{*} Additional fee to weld plate over teeth.











Compaction Wheel

EXCAVATORS: THUMBS & GRAPPLES





EXCAVAT	ORS WITH THUM	IBS OR G	RAPPLES				
MAKE	MODEL	HP	WEIGHT	ATTACHMENT	DAY	WEEK	4 WEEK
Kobelco	SK55SRX	39	12,295 lbs.	Hydraulic Thumb	\$375	\$1,075	\$3,250
Kobelco	SK85CS	56	18,700 lbs.	Hydraulic Thumb	\$450	\$1,350	\$4,050
Kobelco	SK140SRLC	105	31,500 lbs.	Hydraulic Thumb/Grapple	\$635	\$1,900	\$5,350
Kobelco	SK170LC	134	38,800 lbs.	Hydraulic Thumb/Grapple	\$750	\$2,175	\$6,500
Kobelco	SK210LC	166	49,400 lbs.	Hydraulic Thumb/Grapple	\$850	\$2,500	\$7,500
Kobelco	SK260LC	185	56,890 lbs.	Hydraulic Thumb/Grapple	\$1,050	\$3,125	\$9,375
Kobelco	SK270SR	166	60,000 lbs.	Hydraulic Thumb/Grapple	\$1,050	\$3,125	\$9,375
Kobelco	SK300LC	268	68,000 lbs.	Hydraulic Thumb/Grapple	\$1,200	\$3,600	\$10,500
Kobelco	SK350LC	286	83,300 lbs.	Hydraulic Thumb/Grapple	\$1,300	\$3,850	\$11,500
Kobelco	SK500LC	369	114,000 lbs.	Hydraulic Thumb/Grapple	n/a	n/a	\$16,500

• Customer is responsible for all damage and excessive wear to thumbs/grapples.



EXCAVATORS WITH MAT GRAPPLES								
MAKE	MODEL	HP	ATTACHMENT	WEEK	4 WEEK			
Kobelco	SK140SRLC	105	AMI GR2433	\$2,500	\$7,500			
Kobelco	SK210LC	150	AMI GR4045	\$3,250	\$9,500			
Kobelco	SK270SRLC	160	AMI GR4045	\$3,675	\$11,000			
Kobelco	SK260LC	178	AMI GR4580	\$3,850	\$11,500			

• Customer is responsible for all damage, excessive wear & jumper line damage.



EXCAVATORS: 2nd/3rd MEMBER SHEARS & PULVERIZERS



EXCAVATORS WITH SHEARS 2ND MEMBER								
MAKE	MODEL	HP	WEIGHT	ATTACHMENT	WEEK	4 WEEK		
Kobelco	SK210LC	166	48,500 lbs.	MSD1500R	\$7,000	\$14,000		
Kobelco	SK210LC	166	48,500 lbs.	FS35-R	\$7,000	\$14,000		
Kobelco	SK350LC	286	83,300 lbs.	MSD2500R	\$10,750	\$21,500		

- Customer is responsible for all jumper line damage & repair.
- Price does not include blade wear, tooth wear and maintenance.
- 10% blade wear surcharge or actual blade wear cost will be added to rate, whichever is greater.



w/FS35-R Shearcore Shear



EXCA	VATORS \	WITH	I SHEARS	3RD MEN	IBER	
MAKE	MODEL	HP	WEIGHT	ATTACHMEN'	T WEEK	4 WEEK
Kohelco	SK85CS	56	18 700 lbs	MSD7R	\$2 300	\$6,850

• Price does not include blade wear or tooth wear.



EXCAVATORS WITH CONCRETE PULVERIZERS							
MAKE	MODEL	DESCRIPTION	WEEK	4 WEEK			
Kobelco	SK350LC	Geith GT80 Fixed Pulverizer	\$4,500	\$13,500			
Kobelco	SK350LC	Shearcore FC35 Hydraulic Rotating Pulverizer	\$5,675	\$17,000			

• Price does not include blade wear or tooth wear.

PIPELIFTERS





EXCAVATOR PIPELIFTER ATTACHMENTS							
MAKE	MODEL	DAY	WEEK	4 WEEK			
Vacuworx	MC5B w/Remote	\$550	\$1,585	\$4,750			
Vacuworx	RC-10 w/Remote	\$625	\$1,875	\$5,625			

· Pipe shoe(s) not included.



EXCAVATORS: HAMMERS & AUGERS





ľ	Cobelco	SK140SRL	c w/1655	Rammer

EXCAVA [*]	EXCAVATORS WITH HAMMERS									
MAKE	MODEL	HP	WEIGHT	ATTACHMENT	IMPACT ENERGY	DAY	WEEK	4 WEEK		
Kobelco	SK55SRX	39	12,295 lbs.	Rammer 777	550 ft. lb.	\$495	\$1,485	\$4,450		
Kobelco	SK85CS	56	18,700 lbs.	Rammer 999	1,200 ft. lb.	\$625	\$1,875	\$5,675		
Kobelco	SK130SRLC	105	32,800 lbs.	Rammer 1655	2,500 ft. lb.	\$925	\$2,750	\$8,250		
Kobelco	SK140SRLC	105	31,500 lbs.	Rammer 1655	2,500 ft. lb.	\$925	\$2,750	\$8,250		
Kobelco	SK170SRLC	134	38,800 lbs.	Rammer 1655	2,500 ft. lb.	\$975	\$2,925	\$8,750		
Kobelco	SK210LC	166	48,500 lbs.	Rammer 2166	3,500 ft. lb.	\$1,275	\$3,825	\$11,450		
Kobelco	SK270SRLC	166	60,000 lbs.	Rammer 2166	3,500 ft. lb.	\$1,400	\$4,225	\$12,700		
Kobelco	SK260LC	185	56,890 lbs.	Rammer 2577	5,000 ft. lb.	\$1,600	\$4,725	\$14,250		
Kobelco	SK300LC	268	68,100 lbs.	Rammer 3288	8,000 ft. lb.	n/a	\$5,850	\$17,500		
Kobelco	SK350LC	286	83,300 lbs.	Rammer 3288	8,000 ft. lb.	n/a	\$6,175	\$18,500		
Kobelco	SK500LC	369	114,400 lbs.	Rammer 4099	11,000 ft. lb.	n/a	\$8,150	\$24,500		

- Add \$1,000 mo. for Underwater kit. Customer is responsible for greasing hammer at recommended intervals.
- Customer is responsible for all hydraulic hose damage and repair. Customer is responsible for all tool repair and damage.





EXCAVATORS WITH AUGER SYSTEM

MAKE	MODEL	HP	WEIGHT	ATTACHMENT	DAY	WEEK	4 WEEK
Kobelco	SK85CS	56	18,700 lbs.	McMillen Auger	\$575	\$1,675	\$5,000
Kobelco	SK140SRLC	105	31,500 lbs.	Premier Auger	\$850	\$2,500	\$7,500
Kobelco	SK170LC	134	38,800 lbs.	Premier Auger	\$900	\$2,675	\$8,000
Kobelco	SK210LC	166	48,500 lbs.	Premier Auger	\$1,000	\$3,000	\$9,000
Kobelco	SK270SRLC	166	48,500 lbs.	Premier Auger	\$1,000	\$3,000	\$9,000



EXCAVATORS: compactors & Brush cutters. CLAMSHELL, PADDING & SCREENING BUCKETS





EXCAVA	EXCAVATORS WITH PLATE COMPACTORS										
MAKE	MODEL	HP	WEIGHT	ATTACHMENT	PLATE SIZE	DAY	WEEK	4 WEEK			
Kobelco	SK55SRX	39	12,295 lbs.	Allied Ho-Pac 400B	13" x 27"	\$400	\$1,200	\$3,600			
Kobelco	SK85CS	56	18,700 lbs.	Allied Ho-Pac 1000B	24" x 28"	\$525	\$1,575	\$4,775			
Kobelco	SK130SRLC	105	32,500 lbs.	Allied Ho-Pac 1600VMS	29" x 32"	\$675	\$2,085	\$6,250			
Kobelco	SK140SRLC	105	31,500 lbs.	Allied Ho-Pac 1600VMS	29" x 32"	\$675	\$2,085	\$6,250			
Kobelco	SK170SRLC	134	38,800 lbs.	Allied Ho-Pac 1600VMS	29" x 32"	\$800	\$2,425	\$7,250			
Kobelco	SK210LC	166	49,400 lbs.	Allied Ho-Pac 2300VMS	34" x 36"	\$900	\$2,750	\$8,250			
Kobelco	SK270SRLC	166	60,000 lbs.	Allied Ho-Pac 2300VMS	34" x 36"	\$1,075	\$3,250	\$9,750			
Kobelco	SK260LC	185	56,890 lbs.	Allied Ho-Pac 2300VMS	34" x 36"	\$1,075	\$3,250	\$9,750			
Kobelco	SK300LC	268	68,100 lbs.	Allied Ho-Pac 4000VMS	42" x 48"	n/a	\$3,700	\$11,000			
Kobelco	SK350LC	286	83,300 lbs.	Allied Ho-Pac 4000VMS	42" x 48"	n/a	\$4,025	\$12,000			

[•] Customer is responsible for all jumper line damage & repair. • Customer is responsible for isolator replacement.



	_			
Kobo		ROECE	w/Brush	Cutto
None		noscs	W/DIUSII	Cutter

EXCAV	EXCAVATORS WITH BRUSH CUTTERS											
MAKE	MODEL	HP	WEIGHT	ATTACHMENT	DAY	WEEK	4 WEEK					
Kobelco	SK85CS	56	18,700 lbs.	Blue Diamond 50"	\$650	\$1,925	\$5,750					

- Customer is responsible for all jumper line damage & repair.
- Price does not include blade wear and maintenance.

EXCAVATORS WITH PADDING BUCKET

MAKE	MODEL	HP	WEEK	4 WEEK
Kobelco	SK210LC	166	\$4,500	\$13,500
Kobelco	SK300LC	268	\$5,685	\$17,000
Kobelco	SK350LC	286	\$6,010	\$18,000

 Customer is responsible for all damage, excessive wear & jumper line damage.



Okada TMB-120 Screening Bucket



Anvil HC4
Clamshell Bucket

EXCAVATORS WITH CLAMSHELL BUCKET OR SCREENING BUCKET

MAKE	MODEL	HP	WEEK	4 WEEK
Kobelco	SK300LC	268	\$4,350	\$13,000
Kobelco	SK350LC	286	\$4,675	\$14,000

 Customer is responsible for all damage, excessive wear & jumper line damage.

TRACK TRUCKS: DUMPER, FLATBED, 360°,





IHI IC35 Dumper



OFF ROAD RUBBER TRACK DUMPERS

MAKE	MODEL	CAPACITY	WEEK	4 WEEK
IHI	IC35	5,000 lbs.	\$850	\$2,700
Morooka	MST1500VD	13,890 lbs.	\$2,350	\$7,000
Morooka	MST2200VD	22,046 lbs.	\$3,000	\$9,000
Morooka	MST3000VD	33,100 lbs.	\$4,000	\$12,000



Morooka **MST3000VD Dumper**

Morooka **MST2200VD Dumper**



OFF ROAD RUBBER TRACK FLATBEDS										
MAKE	MODEL	CAPACITY	WEEK	4 WEEK						
Morooka	MST1500VD	13,890 lbs.	\$2,350	\$7,000						
Morooka	MST2200VD	22,046 lbs.	\$3,000	\$9,000						



Morooka **MST1500VD Carrier**

OFF BOAD	PURRED TRAC	K PERSONNEL	CAPPIERS
OII NOAD	NUDDEN INAU	N FERSONNEL	CANNILNO

MAKE	MODEL	CAPACITY	WEEK	4 WEEK
Morooka	MST1500VD	Seats 10	\$2,850	\$8,500

SWIVEL-TIP, PERSONNEL CARRIERS & CUSTOMIZED



OFF ROAD ROTATING RUBBER TRACK DUMPERS

MAKE	MODEL CAPACITY		WEEK	4 WEEK	
Morooka	MST2200VDR 360° Rotation	24,255 lbs.	\$4,000	\$12,000	



OFF ROAD RUBBER TRACK SANDBLASTERS

MAKE	MODEL	CAPACITY	WEEK	4 WEEK
Morooka	MST1500VD	13,890 lbs.	\$3,175	\$9,525
Morooka	MST2200VD	22,046 lbs.	\$4,025	\$11,750



OFF ROAD RUBBER TRACK VACUUMS

MAKE	MODEL	WEEK	4 WEEK
Morooka	MST1500VD	\$3,850	\$11,500



OFF ROAD RUBBER TRACK SWIVEL-TIP DUMPERS

MAKE	MODEL	CAPACITY	WEEK	4 WEEK
Bergmann	C912S Swivel-Tip	22,046 lbs.	\$4,000	\$12,000



OFF ROAD RUBBER TRACK STRAW BLOWERS

MODEL	WEEK	4 WEEK
MST1500VD	\$2,850	\$8,500
MST2200VD	\$3,500	\$10,500
	MST1500VD	MST1500VD \$2,850



OFF ROAD RUBBER TRACK SEEDERS

MAKE	MODEL	WEEK	4 WEEK
Morooka	MST2200VD	\$5,000	\$15,000

TRACTORS











New Holland T6.175

New Holland

Challenger

AGRICULTURAL TRACTORS

New Holland T7.190

New Holland Workmaster 50

MAKE MODEL ΗP TYPE DAY WEEK 4 WEEK New Holland Workmaster 50 53 Wheeled w/Loader \$275 \$800 \$2,400 Powerstar 75 New Holland 74 \$300 \$900 \$2,700 Wheeled 125 New Holland T6.155 Wheeled \$500 \$1,500 \$4,500 **New Holland** T6.165 135 Wheeled \$500 \$1,500 \$4,500 New Holland T6.175 145 Wheeled \$500 \$1,500 \$4,500 New Holland T6.180 145 Wheeled \$550 \$1,650 \$4,950 New Holland T7.190 150 Wheeled \$550 \$1,650 \$4,950 New Holland T8.380 311 Wheeled \$850 \$2,500 \$7,500 New Holland T8.390 340 \$2,500 Wheeled \$850 \$7,500 New Holland T9.530 407 Wheeled \$3,850 \$11,500 n/a

Wheeled

Rubber Track

535

327

New Holland T8.380



· Loaders available for specific models at additional cost.

MT755D / MT765D

T9.600

Challenger MT755D



n/a

\$900

\$4,175

\$2,700

\$12,500

\$8,000

SCRAPERS, DISCS & ROLLERS





SCRAPER PANS & LEVELING SCRAPER MODEL CAPACITY TYPE WEEK 4 WEEK Rome **GK-XII** 12' wide Leveling w/ \$1,200 \$400 \$3,600 12' Roller Smooth Drum \$450 \$4,000 Ashland 215TS2 21.5 yd. **Ejector** \$1,350 Ashland 220TS4 22 yd. Ejector \$500 \$1,500 \$4,500 Ashland 2811E 28 yd. \$835 \$2,500 \$7,500 **Ejector**





Rome 185

ROME

DISC HARROWS						
MAKE	MODEL	SPECS	DAY	WEEK	4 WEEK	
Land Pride	DH2596	8' wide, 3 pt. Mount	\$225	\$500	\$1,250	
Rome	OT-10	10' wide, 24" Blades	\$275	\$800	\$2,400	
Rome	TAW20S	9' 6" wide, 32" Blades	\$350	\$1,100	\$3,300	
Rome	TACW-16	11' wide, 32" Blades	\$400	\$1,200	\$3,600	
Rome	TRCW-16	12' 6" wide, 42" Blades	\$600	\$1,800	\$5,400	
Kuhn	7300	21' wide, 22" Blades	\$400	\$1,200	\$3,600	
Rome	185	20' wide, 22" Blades	\$400	\$1,200	\$3,600	





7	100
100	
The state of the s	Youngs Welding 4048
A CONTRACTOR OF THE PROPERTY O	Welding 4048

TOW BEHIND ROLLER						
MAKE	MODEL	SPECS / DESCRIPTION	DAY	WEEK	4 WEEK	
WRT	PT15W	8'6" Rolling Width, 1,600 gal. Max Capacity, Tow Behind	\$375	\$1,100	\$3,250	

SHEEPSFOOT ROLLER						
MAKE	MODEL	SPECS / DESCRIPTION	DAY	WEEK	4 WEEK	
Youngs Welding		2-48" Padfoot Drums, 40" dia., Tow Behind	\$200	\$600	\$1,800	

AGRICULTURE: SEEDERS, RIPPERS & MORE





ROCK PICKERS & WINDROWERS					
MAKE	MODEL	DAY	WEEK	4 WEEK	
Schulte	2500 Rock Picker	\$300	\$900	\$2,700	
Schulte	SRW1400 Windrower	\$275	\$850	\$2,500	
Haybuster	3106 Rock-Eze	\$375	\$1,085	\$3,250	



CRIMP DISCS						
MAKE	MODEL	DESCRIPTION / SPECS	DAY	WEEK	4 WEEK	
Land Pride	CR2572	6' wide, 6" Spacing	\$125	\$350	\$1,050	
Burchland	SCX-8	8' wide, 8" Spacing, Skid Steer Mount Avail.	\$175	\$500	\$1,500	
Burchland	SCX-12	12' wide, 8" Spacing, Skid Steer Mount Avail.	\$250	\$800	\$2,400	



STRAW BLOWERS								
MAKE	MODEL	DESCRIPTION	HP	DAY	WEEK	4 WEEK		
Finn	B70T	Skid Mount or Trailer	34	\$300	\$750	\$2,250		
Finn	B70RH	Skid Mount or Trailer	34	\$300	\$750	\$2,250		



RIPPERS					
MAKE	MODEL	SPECS	DAY	WEEK	4 WEEK
Great Plains	SS1300	3 pt., 5 Shank Ripper	\$300	\$850	\$2,500



BALE PROCESSORS								
MAKE	MODEL	SPECS	DAY	WEEK	4 WEEK			
Vermeer	BPX9000	3 pt., 1,000 RPM PTO	\$395	\$1,175	\$3,500			
Haybuster	2574	3 pt., 1,000 RPM PTO 360° Discharge Spout	\$500	\$1,500	\$4,500			



SEEDERS							
MAKE	MODEL	SPECS	DAY	WEEK	4 WEEK		
Broadcast	N/A	3-Point	\$95	\$295	\$595		
Brillion	LSS6	6 ft. 3-Point, Skid Steer Mount Avail.	\$225	\$600	\$1,800		
Brillion	SSBP-8	8 ft. 3-Point, Skid Steer Mount Avail.	\$235	\$700	\$2,100		
Brillion	SSBP-10	10 ft. 3-Point, Skid Steer Mount Avail.	\$250	\$800	\$2,400		
Brillion	SSBP-12	12 ft. 3-Point, Skid Steer Mount Avail.	\$300	\$900	\$2,700		

Finn B70T

TRACK TRAILERS, MOWERS, WASHERS, PUMPS & VACUUMS



Casmo Track Trailer

TRACK TRAILERS							
MAKE	DESCRIPTION	LENGTI	H SPECS	WEEK	4 WEEK		
Casmo	TTS70 Track System	20 ft.	30" Wide Tracks	\$1,200	\$3,600		

• Multiple bed configurations available.



PRESSURE WASHER TRAILERS								
MAKE	SPECS / CAPACITY	DAY	WEEK	4 WEEK				
Multiquip	WTE5HP, 2" High Pressure Pump, 250 ft. Head Pressure, 106 gpm, Trailer Mounted w/525 gal. Tank	\$100	\$300	\$900				



Dragon PDP125

WATER PUMPS							
MAKE	MODEL	SPECS	DAY	WEEK	4 WEEK		
Multiquip	QP3TH	3" Trash Pump, Gas	\$75	\$200	\$600		
Dragon	DP125	6" Trash Pump, DSL, Self Priming	\$200	\$600	\$1,800		

- Single shift rates.
 Double shift (8-16 hours/day) 1.5 x rate.
 Triple shift (16-24 hours/day) 2 x rate.
 P.M. service additional.

SUCTION HOSES							
SIZE	DAY	WEEK	4 WEEK				
3"x20'	\$6	\$18	\$54				
4"x20'	\$15	\$45	\$135				
6"x20'	\$50	\$100	\$300				

DISCHARGE HOSES						
SIZE	DAY	WEEK	4 WEEK			
3"x50'	\$6	\$18	\$54			
4"x50'	\$15	\$45	\$135			
6"x50'	\$50	\$100	\$300			



MOWING EQUIPMENT							
MAKE	MODEL	SPECS	DAY	WEEK	4 WEEK		
Woods	BB60XC	60" 3 pt. Mower	\$200	\$600	\$1,200		
Woods	BW1800XQ	15' Batwing Mower	\$350	\$1,000	\$3,000		

· Customer responsible for blade damage.





Ditch Witch HX50

VACUUMS							
MAKE	MODEL	SPECS	DAY	WEEK	4 WEEK		
Vermeer	Vactron LP573SDT	500 gal. Debris Tank, 1,000 CFM Vacuum, 4,000 psi @ 4gm	\$500	\$1,500	\$4,500		
Ditch Witch	HX50	500 gal. Debris Tank, 1,005 CFM Vacuum, 3,000 psi @ 5.3gm	\$500	\$1,500	\$4,500		





DUMP TRUCKS & FLATBEDS



ON ROAD DUMP TRUCKS							
MAKE	MODEL	LENGTH / SPECS	WEEK	4 WEEK			
Ford	F450/F550	11 ft. Contractor Box	\$750	\$2,250			
International	7400SF*	14 ft. Contractor Box, 4x4	\$1,850	\$5,500			
Tandem Axle*		15 ft 16 yds.	\$1,925	\$5,750			
Tri-Axle*		16 ft 21 yds.	\$2,000	\$6,000			

 All On Road Vehicles subject to maximum monthly mileage allowance. Per mile fee and maximum allowance based on vehicle type. Lessee is responsible for tire repair and routine maintenance at manufacturer's suggested intervals.





ON ROAD FLATBED TRUCKS						
MAKE	MODEL	LENGTH / SPECS	WEEK	4 WEEK		
Ford	F750	14 - 16 ft.	\$1,200	\$3,600		
Ford	F750	14 - 16 ft. Crew Cab	\$1,425	\$4,250		
Peterbilt	348	24 ft. Tandem	\$1,850	\$5,500		
Peterbilt	348	18 ft. Tandem, 6x6	\$2,100	\$6,250		

• All On Road Vehicles subject to maximum monthly mileage allowance. Per mile fee and maximum allowance based on vehicle type. Lessee is responsible for tire repair and routine maintenance at manufacturer's suggested intervals.









WATER TRUCKS & SEMIS





ON ROAD WATER TRUCKS						
MAKE	MODEL	HP	SPECS / CAPACITY	WEEK	4 WEEK	
Peterbilt	348	350	20,000 lb. frt, 40,000 lb. Rear, 4,000 gal. Tank, Front, Side, Rear Discharge, Automatic Trans.	\$1,650	\$4,950	
Water Cannon			\$200	\$500		

 All On Road Vehicles subject to maximum monthly mileage allowance. Per mile fee and maximum allowance based on vehicle type. Lessee is responsible for tire repair and routine maintenance at manufacturer's suggested intervals.

SEMI TR	UCKS	: TAN	NDEM		
MAKE	MODEL	HP	AXLE / CAB	SPECS / WET KIT	4 WEEK
Kenworth	T880	450	Tandem Day Cab	13,200 lb. frt, 40,000 lb. Rear 10 Speed Trans.	\$4,500
Kenworth	T880	450	Tandem Day Cab	13,200 lb. frt, 40,000 lb. Rear w/PTO Wet Kit , 10 Speed Trans.	\$4,750
Kenworth	T880	500	Tandem Day Cab	14,600 lb. frt, 46,000 lb. Rear 13 Speed Trans.	\$4,750
Kenworth	T880	500	Tandem Day Cab	14,600 lb. frt, 46,000 lb. Rear w/PTO Wet Kit , 13 Speed Trans.	\$5,000
Kenworth	T880	500	Tandem Day Cab	20,000 lb. frt, 46,000 lb. Rear 18 Speed Trans.	\$5,050
Kenworth	T880	500	Tandem Day Cab	20,000 lb. frt, 46,000 lb. Rear w/PTO Wet Kit , 18 Speed Trans.	\$5,250
Peterbilt	348	350	Tandem Day Cab	14,600 lb. frt, 40,000 lb. Rear 10 Speed Trans., 6x6	\$6,750

SEMI TRUCKS: TRI-AXLE						
MAKE	MODEL	HP	AXLE / CAB	SPECS / WET KIT	4 WEEK	
Kenworth	T880	565	Tri-Axle Day Cab	20,000 lb. frt, 46,000 lb. Rear 18 Speed Trans.	\$5,500	
Kenworth	T880	565	Tri-Axle Day Cab	20,000 lb. frt, 46,000 lb. Rear w/PTO Wet Kit , 18 Speed Trans.	\$5,750	

- All On Road Vehicles subject to maximum monthly mileage allowance. Per mile fee and
 maximum allowance based on vehicle type. Lessee is responsible for tire repair and routine
 maintenance at manufacturer's suggested intervals.
- PTO Wet Kit additional \$250 for 4 Weeks.







Kenworth T800 Tri-Axle

TRAILERS: TAG, FLATBED, GOOSENECK & TRACK









TILT & DECK OVER TAG TRAILERS						
MAKE	MODEL	TYPE	LENGTH	CAPACITY	WEEK	4 WEEK
Redi Haul	ML7470S	Tilt Deck	12 ft.	7,000 lb. cap.	\$200	\$600
Felling	FT-16-ITI	Tilt Deck	20 ft.	14,150 lb. cap.	\$300	\$900
Felling	FT-16-2	Deck Over	18 ft.	12,200 lb. cap.	\$300	\$900



Redi-Haul ML7470S



Felling FT-16-2

FLATBED & GOOSENECK TAG TRAILERS						
MAKE	MODEL	TYPE	LENGTH	CAPACITY / SPECS	WEEK	4 WEEK
Interstate	G20DT	Gooseneck Beaver Tail	24 ft.	20,000 lb. cap.	\$500	\$1,500
Talbert	AC-20	Beaver Tail	19 ft.	40,000 lb. cap.	\$650	\$1,950
Interstate	40DLA	Beaver Tail	20 ft.	40,000 lb. cap.	\$650	\$1,950
Talbert	AC3-25	Beaver Tail	24 ft.	50,000 lb. cap.	\$825	\$2,475
Interstate	50DLA	Beaver Tail	25 ft.	50,000 lb. cap.	\$825	\$2,475





FLATBED, STEP DECK, LOWBOY & PIPE TRAILERS









MAKE	MODEL	TYPE	LENGTH / SPECS	WEEK	4 WEEK
Dorsey	FB48	Closed Tandem	48 ft., Flatbed	\$585	\$1,250
Dorsey	FC48	Spread Axle	48 ft., Flatbed	\$585	\$1,750
Dorsey	DF48	Spread Axle	48 ft., Step Deck	\$585	\$1,750
Neville	Tanden	Dolly Cart	Stationary 5th Wheel	\$425	\$1,250



• All Trailers brake & tire wear to be assessed.





PIPE TR	AILERS			
MAKE	MODEL	LENGTH	WEEK	4 WEEK
Magnolia	CPT67	48-67', Expandable	\$1,500	\$3,000

• All Trailers brake & tire wear to be assessed.



LOWB	OY TRAILERS			
MAKE	MODEL	TYPE	WEEK	4 WEEK
Dorsey	LB35	35 Ton Fixed Neck	\$1,500	\$4,000
Talbert	50CC-HRG-T1	50 Ton RGN	\$1,500	\$4,500
Talbert	55CC-HRG-T1	55 Ton RGN	\$1,500	\$4,500
Talbert	Flip Axle	Flip 4th Axle for RGN	\$250	\$750
Talbert	Honda Power Pack	Pony Motor	\$85	\$250

• All Trailers brake & tire wear to be assessed.





FORKLIFTS: REACH, TELEHANDLER & PNEUMATIC









GEHL RS6-34

REACH & TELEHANDLER FORKLIFTS						
MAKE	MODEL	CAPACITY / SPECS	DAY	WEEK	4 WEEK	
GEHL	RS6-34	6,000 lb., 23.25 ft. Reach	\$275	\$775	\$2,325	
Skytrak	8042	8,000 lb., 42 ft. Reach	\$350	\$900	\$2,500	
Skytrak	10054	10,000 lb., 54 ft. Reach	\$450	\$1,200	\$3,600	
JLG	1255	12,000 lb., 55 ft. Reach	\$500	\$1,500	\$4,500	
JLG	1644	16,000 lb., 44 ft. Reach	\$675	\$2,000	\$6,000	



Skytrak 10054







REACH & TELEHANDLER ATTACHMENTS						
MAKE	MODEL	SPECS	DAY	WEEK	4 WEEK	
Skytrak	8042	Trussboom 12 ft., Reach	\$60	\$175	\$500	
Skytrak	10054	Trussboom 15 ft., Reach	\$70	\$200	\$550	
Skytrak	96" Quick A	Attach Bucket	\$75	\$225	\$675	
Skytrak	12,000 lb. cap. Lift Hook		\$50	\$150	\$450	
Skytrak	Fork Mounted Extendable Boom		\$50	\$150	\$450	





The state of the s	
JLG 1255	1
	6
	JLG 1644

PNEUMATIC TIRE FORKLIFTS							
MAKE	MODEL	CAPACITY	DAY	WEEK	4 WEEK		
Toyota	8FGU25	5,000 lb.	\$175	\$525	\$1,575		
Eaves	E-225	22,000 lb.	\$700	\$2,100	\$5,500		
Hoist	P360	36,000 lb.	\$825	\$2,500	\$7,500		

[·] On-site assembly/disassembly fees apply.

LIFTS: PLATFORM & MANLIFT











JLG 260MRT

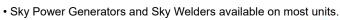


JLG	JLG PLATFORM LIFTS							
MAKE	MODEL	SPECS	DAY	WEEK	4 WEEK			
JLG	1930ES	19 ft. Platform Height	\$125	\$250	\$550			
JLG	2632ES	26 ft. Platform Height	\$150	\$300	\$700			
JLG	260MRT	26 ft. Platform, DSL, 4wd	\$250	\$550	\$1,650			
JLG	430LRT	43 ft. Platform Height	\$250	\$550	\$1,650			





JLG	JLG MANLIFTS							
MAKE	MODEL	SPECS	DAY	WEEK	4 WEEK			
JLG	340AJ	34 ft. Articulating w/jib, DSL, 4wd	\$250	\$550	\$1,650			
JLG	450AJ	45 ft. Articulating w/jib, DSL, 4wd	\$250	\$550	\$1,650			
JLG	460SJ	46 ft. Telescoping w/6' jib, DSL, 4wd	\$250	\$550	\$1,650			
JLG	600AJ	60 ft. Articulating, DSL, 4wd	\$325	\$775	\$2,325			
JLG	660SJ	66 ft. Telescoping w/6' jib, DSL, 4wd	\$325	\$775	\$2,325			
JLG	660SJC	66 ft. Telescoping, DSL, Crawler	\$450	\$1,200	\$3,600			
JLG	800S	80 ft. Telescoping, DSL, 4wd	\$550	\$1,500	\$4,500			
JLG	800AJ	80 ft. Telescoping, Articulating, DSL, 4wd	\$550	\$1,500	\$4,500			
JLG	860SJ	86 ft. Telescoping w/6' jib, DSL, 4wd	\$550	\$1,500	\$4,500			
JLG	1350SJP	135 ft. Telescoping w/6' jib, DSL, 4wd	\$750	\$2,250	\$6,500			













UTILITY VEHICLES





UTILITY VEHICLES							
MAKE	MODEL	DESCRIPTION	DAY	WEEK	4 WEEK		
Kubota	X1120D	2 Passenger, DSL	\$150	\$400	\$1,200		
Kubota	RTV-XG850SL	2 Passenger, DSL	\$150	\$400	\$1,200		
Kubota	X1140DWL-HS	4 Passenger, DSL	\$175	\$475	\$1,400		

Kubota 1140DWL-HS

HEATERS



HEATERS						
MAKE	MODEL	SPECS	DAY	WEEK	4 WEEK	
Allmand	Maxi-Heat MH500IQ	1,030,000 btu	\$500	\$1,500	\$4,500	
Campo	EB1000G	1,000,000 btu	\$500	\$1,500	\$4,500	
25' Ducts			\$25	\$75	\$225	
Thermostat w/extension			\$25	\$75	\$225	

- Single shift rates. Double shift (8-16 hours/day) 1.5 x rate.
- Triple shift (16-24 hours/day) 2 x rate. P.M. service additional.



Campo EB1000G



LIGHT PLANTS





LIGHT PLANTS								
MAKE	MODEL	SPECS	DESCRIPTION	DAY	WEEK	4 WEEK		
Magnum	MLT6S	6,000 kW	Vert. Mast	\$125	\$250	\$500		
Power-Zone Auto Start Units Available								

- Single shift rates.
 Double shift (8-16 hours/day) 1.5 x rate.
 Triple shift (16-24 hours/day) 2 x rate.
 P.M. service additional.

WELDERS

Magnum MLT6S



WELDERS							
MAKE	MODEL	SPECS	DAY	WEEK	4 WEEK		
Lincoln	Vantage 400	400 amp, Towable	\$100	\$250	\$750		
Lincoln	Vantage 300	300 amp, Towable	\$100	\$250	\$750		
Lincoln	Classic 300D	300 amp, Towable	\$100	\$250	\$750		

· Remote and leads available at additional cost.

SWEEPERS



SWEEPERS						
MAKE	MODEL	SPECS	DAY	WEEK	4 WEEK	
Broce	RCT350	8' Angle Broom w/Blade	\$325	\$975	\$2,950	

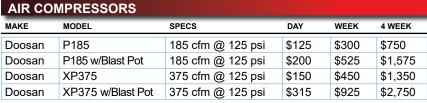
- Bristle wear charged at \$125 per inch.
- · Blade wear charge additional.



AIR COMPRESSORS

DOOSAN







- Single shift rates. Double shift (8-16 hours/day) 1.5 x rate.
- Triple shift (16-24 hours/day) 2 x rate. P.M. service additional.

WALK BEHIND COMPACTORS













MVH408DZ

MVH408DZ Reversible Plate Compactor

WALK BEHIND COMPACTORS							
MAKE	MODEL	TYPE	DAY	WEEK	4 WEEK		
Multi-Quip	MVC88VTHW	Plate Compactor	\$55	\$200	\$500		
Multi-Quip	MTX60H	Jumping Jack	\$95	\$275	\$825		
Multi-Quip	MVH408DZ	Reversible Plate Compactor	\$225	\$795	\$2,195		
Multi-Quip	RX157533	Articulating Trench Roller	\$235	\$700	\$2,100		

GENERATORS





Magnum MMG100

GENERA [*]	GENERATORS							
MAKE	MODEL	SPECS	DAY	WEEK	4 WEEK			
Magnum	MMG55	48 kW, 3 Phase, DSL	\$150	\$400	\$1,650			
Magnum	MMG75	86 kW, 3 Phase, DSL	\$200	\$600	\$1,800			
Magnum	MMG100D	86 kW, 3 Phase, DSL	\$225	\$650	\$1,950			
Magnum	MMG120	102 kW, 3 Phase, DSL	\$250	\$750	\$2,250			
Magnum	MMG150D	127 kW, 3 Phase, DSL	\$300	\$900	\$2,700			
Magnum	MMG185	177 kW, 3 Phase, DSL	\$365	\$1,085	\$3,250			
Magnum	MMG235D	204 kW, 3 Phase, DSL	\$425	\$1,250	\$3,750			
Magnum	MMG320	278 kW, 3 Phase, DSL	\$575	\$1,650	\$4,950			

- Single shift rates. Double shift (8-16 hours/day) 1.5 x rate.
- Triple shift (6-24 hours/day) 2 x rate. P.M. service additional.



Magnum MMG75



Magnum MMG235D

RENTAL GUIDELINES

- A rental agreement must be signed, and account must be established prior to pick up or delivery.
- Unless otherwise noted, rates are based on an 8 hour day, 40 hour week, & 176 hour month. Rates are based on time out not time used. Additional hours will be billed accordingly.
- Rental charges will continue on equipment until Illinois Truck & Equipment has been notified that the equipment is ready to be picked up and off rent number is obtained.
- · All equipment is delivered with a full tank of fuel. If equipment is returned without a full tank, Lessee will be billed at \$5.50 per gallon.
- Lessee is responsible for daily maintenance, unusual wear and tear and any tire repairs.
- Physical Damage & Liability Insurance is required from the Lessee for the equipment against damage,
 theft or vandalism. A certificate of insurance is needed in order to rent equipment.
- Lessee will return equipment in a reasonably clean condition.
- Lessee will be billed for excessive clean up at posted shop rates.
- · Lessee is responsible for all transportation charges.
- Prices are subject to change without notice. All rentals are subject to availability.

NOTE: \$250 call out fee will be applied to any rental required outside normal business hours.

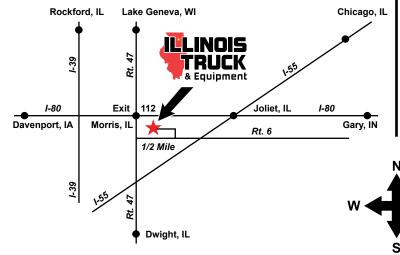


rental@iltruck.com



One Call Rents It All! 815-941-1900

★ Morris, Illinois 60450 320 Briscoe Drive



★ Triadelphia, West Virginia 26059 45 Robinson Drive

